

Biodiversity and Conservation 8: 1017–1031, 1999. © 1999 Kluwer Academic Publishers. Printed in the Netherlands.

# A botanical inventory of a submontane tropical rainforest on Negros Island, Philippines

A. HAMANN<sup>1,\*</sup>, E.B. BARBON<sup>2</sup>, E. CURIO<sup>3</sup> and D.A. MADULID<sup>2</sup>

<sup>1</sup> University of British Columbia, Forest Science Center, Department of Forest Science, Vancouver, B. C., Canada V6T 1Z4; <sup>2</sup> Philippine National Museum, Botany Division, P.O. Box 2659 Manila, Philippines; <sup>3</sup> Arbeitsgruppe Verhaltensforschung, Fakultät für Biologie, Ruhr-Universität Bochum, 44780 Bochum, Germany; \*Author for correspondence (e-mail: hamann@interchange.ubc.ca; fax: +1-604-822-9102)

Received 9 May 1998; accepted in revised form 2 December 1998

**Abstract.** This paper provides a botanical inventory of a forest community in the North Negros Forest Reserve that is disproportionately valuable from a conservation perspective. The forest fragment is one of the last remaining wet tropical rainforest ecosystems in the biogeographic region of the West Visayas and an important refuge for a large number of endemic species. Using standard methods of the Philippine Plant Inventory Project we described the structure and composition of this little known forest type in the transition zone between lowland and lower montane forest. A 1 ha inventory plot  $500 \times 20$  m in size was established and all trees of 10 cm DBH or greater were measured and permanently labeled. Subsequently, fertile specimens were collected over a period of 18 months. We found 645 individuals belonging to 92 species, 54 genera and 39 families with a combined basal area of  $58.8 \text{ m}^2$  and an average canopy height of 30 m. This community was not dominated by dipterocarps. Species of Lauraceae, Burseraceae, Sapotaceae and Icainaceae were equally or more important. Diversity measured as Shannon–Wiener index (5.59), equitability index (0.86) and Simpson index (0.032) was high, and no single family or species dominated the plot.

Key words: botanical inventory, conservation, forest trees, Philippines

# Introduction

Due to their economic importance, lowland dipterocarp forests in Southeast Asia have been studied quite extensively, and research has been reviewed, for example, by Whitmore (1984), Kartawinata (1989), and Soepadmo (1995). Only a small number of studies, however, have been conducted in the submontane and montane forest regions, and particularly the Philippine mountain ranges have hardly been explored (Ashton 1993). Detailed botanical work in these forest communities is limited to an earlier work by Brown (1919) on Luzon and a recent study on Mindanao (Pipoly and Madulid 1998).

Being the last remaining forest fragments in the Philippines, montane and submontane ecosystems have recently become the focus of attention for conservation efforts (Heaney 1993; Penafiel 1994). Particularly forests fragments of the central Philippine islands, including Panay, Guimaras, Negros, Cebu and Masbate, fall into the IUCN category of the highest conservation priority (Dinerstein et al. 1995), and have also been identified as centers of plant biodiversity (Davis 1995). Cebu, Masbate, and Guimaras have been completely deforested, whereas small forest fragments remain on Panay and Negros. The North Negros Forest Reserve with an original area of 80 500 ha contains today's largest fragment of evergreen rain forest in the central Philippine islands. A recent survey, however, revealed that in the insufficiently protected reserve only 9800 ha of submontane and montane old-growth forest are remaining, while all lowland dipterocarp forest has been illegally cleared (Figure 1). The remaining fragment is an important refuge for a great number of endemic wildlife species, and conservation projects and captive breeding programs have been launched to save at least some of the species from extinction (Heaney 1993; Oliver 1993; Curio et al. 1996).

The aim of the present study is to evaluate the structure and composition of species of this submontane ecosystem. As part of a conservation project in this region the study shall provide a botanical reference for ongoing ecological research and conservation efforts in the North Negros Forest Reserve. Further, we want to extend the botanical knowledge about high elevation forest communities in the Southeast Asian region.

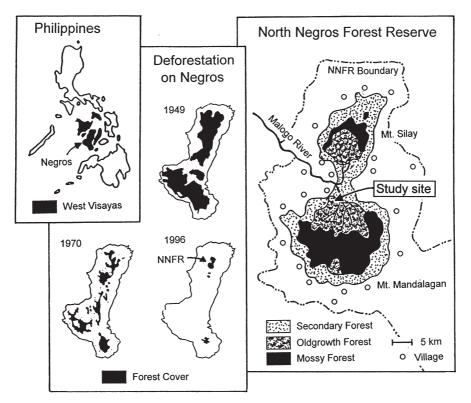
## Materials and methods

#### Study site

The inventory was conducted within a submontane tropical rain forest in the North Negros Forest Reserve on the island of Negros, 10°41′ N, 123°11′ E (Figure 1). The study area lies on the northwest slope of Mt. Mandalagan on volcanic soils at an elevation of 1000 m above sea level. The forest reserve probably does not contain truly undisturbed primary forest, but at the study site cutting of trees was prevented by the steep topography and difficult logistics for logging companies. Weather records from this mountain range are only available for one year with a total rainfall of 4650 mm and an average temperature of 25.4 °C. There was a less rainy period around the month of April. This period, however, is not dry enough to create any deciduousness in the forest.

#### Mapping and identification

We established a 1 ha inventory plot,  $500 \times 20$  m in size and divided into  $20 \times 20$  m subplots with biodegradable vinyl flagging. Subsequently we measured all trees with 10 cm dbh or more, permanently tagged them with aluminum labels, and collected voucher specimens in triplicate for all fertile individuals and in duplicate for sterile trees. In cases where it was possible to identify a specimen unambiguously as having



*Figure 1.* Location of the study site  $(10^{\circ}41' \text{ N}, 123^{\circ}11' \text{ E})$  and deforestation on Negros and in the North Negros Forest Reserve according to government documents and a survey in 1996.

been three times previously collected, the sample was discarded, leaving sets of 220 specimens from this inventory. In order to obtain fertile material from as many individuals as possible we revisited the plot several times from August 1995 to January 1998. In addition to dried specimens, flowers and fruits were also preserved in 70% alcohol. A botanical collection has been deposited at West Visayas State University, Panay and the Philippine National Museum, Manila. A set of selected specimens was transferred to the Rijksherbarium, Leiden, Netherlands for specialist identification.

# Forest description

All methods were chosen in accordance with those used in the Philippine Plant Inventory Project (Madulid 1996; Pipoly and Madulid 1998) to provide results comparable with other studies in the region. For every species we calculated the following values: (1) relative frequency, which is the number of subplots in which a species occurs divided by the sum of occurrences of all species in subplots; (2) relative density, which is the number of trees of a species divided by the number of all trees;

(3) relative dominance, which is the basal area of one species divided by the combined plot basal area; (4) an importance value, which was calculated by summation of relative frequency, relative density and relative dominance.

Further, we assigned a dispersal syndrome to each species according to the type of its fruits based on Van der Pijl (1982). A fruit was considered bird dispersed, when indehiscent, red or black in color and of small to medium size, or when dehiscent with arilate seeds. Odorous fruits of dull color, born on large branches or stems and of medium size were considered fruit-bat dispersed. Large juicy fruits with few well protected seeds were classified as fruits dispersed by mammals. Dehiscent, winged fruits were classified as miscellaneous. Further, we rated all species according to their crown position based on Richards (1982). Tree species were divided into species predominantly in the euphotic zone, in which the crowns are more or less fully exposed to sunlight, and those in the shaded oligophotic zone beneath. A species was in the first category, if at least one individual exceeded a height of 25 m and had a dominant or codominant crown position. Otherwise the species was rated as understory tree, unless clearly described as canopy tree in the botanical literature.

Tree species abundance in the forest community was described by means of diversity indices. Three commonly used indices were calculated according to Hill (1973):

(1) the Shannon–Wiener index:  $H = -\sum (n_i/N) \log_2(n_i/N)$ ,

(2) the equitability index:  $E = H / \log_2 s$ ,

(3) the Simpson index:  $S = \sum (n_i/N)^2$ ,

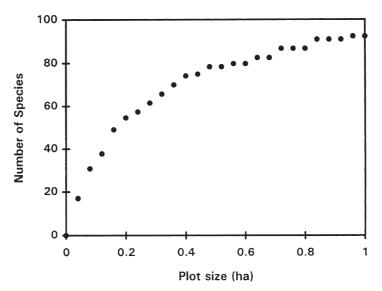
where  $n_i$  is the number of individuals of species *i*, *N* is the total number of individuals, and *s* is the total number of species on the plot.

Species abundance was further quantified through a  $\log_2$  frequency distribution of the number of species containing 1, 2, 3–4, 5–8... individuals. The portion of species captured by the 1 ha sample was estimated using a species-area relation, based on the number of species found on plots of increasing size. The cumulative number of species was plotted over the combined plot area each time a  $20 \times 20$  m subplot was added. The curve represents means of two counts from both ends of the plot.

## Results

# General description

We found 645 individuals with a combined basal area of 58.8  $m^2$  on the inventory plot, belonging to 92 species, 54 genera and 39 families. The average canopy height was 30 m with exceptional trees reaching a height of 40 m. Truly emergent trees were rare. The species area relation (Figure 2) suggests that the sample captured a large portion of the species richness, since the curve fairly levels off at 1 ha. Table 1



*Figure 2.* Species–area relation based on a cumulative species count on  $20 \times 20$  m subplots of a 1 ha inventory plot.

lists these species by family and shows frequency, basal area, relative density, relative dominance, importance values for each species as well as family totals. In addition ecological information is given on the dispersal syndrome and the crown position of each tree species. Species diversity indices were 5.59 (Shannon–Wiener) and 0.032 (Simpson). The evenness of species abundance was described by an equitability index of 0.86 and by the frequency distribution shown in Figure 3. Two-thirds of the species were represented by four or fewer individuals on the plot, while only three species fell into the class of 33–64 individuals which accounted for 15% of all trees.

## Species composition

The 10 most important species accounted for almost half of the combined importance value (Table 2). Similarly the 10 most important families included species that made up for almost three-quarters of the combined importance values. No single species or family clearly dominated the plot. Dipterocarpaceae, Lauraceae, Sapotaceae, Burseraceae and Melastomaceae as the five most important families accounted each for around 10% of the total importance value, whereas the most important species had relative importance values ranging from 4 to 8%. Although few canopy trees were members of the families Moraceae and Euphorbiaceae, these families had high importance values due to the high frequency of individuals. With 56 individuals *Litsea luzonica* was the most frequent tree, followed by *Canarium asperum, Platea excelsa* and *Palaquium* sp. with 52, 37 and 23 individuals, respectively. With 12% relative dominance *Litsea luzonica* contributed most to the basal area, followed by *Shorea* 

Table 1. Number of trees, basal area (sqm), relative frequency, relative density, relative dominance,
importance values, dispersal syndrome (w = wind, g = gravity, b = bird, f = fruitbat, m = mammal),
and crown position ( $c = canopy-top$ , $u = understory$ ) for tree species of a 1 ha inventory plot.

Family Species	Collection Number	No. of trees	Basal area		Rel. dens.	Rel. dom.	I.V.	Disp. synd.	Crown pos.
Aceraceae									
Acer niveum Bl.	N-437	7	0.349	1.44	1.09	0.59	3.12	W	c
Actinidiaceae									
Saurauia polysperma									
(Blco.) Merr.	N-105	1	0.009	0.21	0.16	0.02	0.38	?	u
Anacardiaceae									
Semecarpus glauciphyllus									
Elm.	N-070	3	0.295	0.62	0.47	0.50	1.59	?	с
Araliaceae									
Schefflera octophyllum									
(Thunb.) Nakai	N-141	1	0.032	0.21	0.16	0.05	0.42	?	u
Araucariaceae									
Agathis philippinensis									
Warb.	N-534	11	0.752	2.06	1.71	1.28	5.05	g	с
Burseraceae									
Canarium asperum Bth.	N-694	52	5.202	4.95	8.06	8.84	21.85	b	с
Canarium villosum									
Bth. & Hook	N-477	3	0.124	0.62	0.47	0.21	1.29	b	c
Family total:		55	5.326	5.57	8.53	9.05	23.15	-	
Celastraceae									
Siphonodon celastrineus									
Griff.	N-417	8	0.201	1.24	1.24	0.34	2.82	b	
Compositae	19-417	0	0.201	1.24	1.24	0.54	2.02	U	u
Vernonia arborea									
BuchHam.	N-163	1	0.113	0.21	0.16	0.19	0.55	w	с
Cunoniaceae	N-105	1	0.115	0.21	0.10	0.19	0.55	w	C
Culoniaceae Caldcluvia celebica									
	N-164	2	0.129	0.41	0.21	0.22	0.94	?	
(Bl.) Hoogl.	IN-104	2	0.129	0.41	0.31	0.22	0.94	2	с
Weinmania camiguinensis	NI 150	2	0.020	0.02	0.47	1.50	2 (9	1.	
Elm.	N-159	$\frac{3}{5}$	0.938		0.47	1.59	2.68	b	с
Family total:		5	1.067	1.03	0.78	1.81	3.62		
Dilleniaceae									
Dillenia philippinensis									
Rolfe	N-642	2	0.316	0.41	0.31	0.54	1.26	m	с
Dillenia reifferscheidia	1.012	-	5.510	5.11	5.51	5.5 1	1.20		-
Elm.	N-055	3	0.048	0.41	0.47	0.08	0.96	m	с
Family total:	1, 055	5	0.364		0.78	0.62	2.22		·
i anniy total.		5	0.504	0.02	0.70	0.02	4.44		

Table 1. Continued.

Family Species	Collection Number	No. of trees	Basal area	Rel. freq.		Rel. dom.	I.V.	Disp. synd.	Crown pos.
Dipterocarpaceae									
Parashorea malaanoan									
(Blco.) Merr.	N-399	21	0.943			1.60	7.74	W	c
Shorea contorta Vid.	N-026	4	0.303	0.62	0.62	0.51	1.75	W	c
Shorea almon Foxw.	N-361	9	2.400	1.44	1.40	4.08	6.92	W	c
Shorea polysperma									
(Blco.) Merr.	N-025	16	6.362		2.48	10.81	15.56	W	c
Family total:		50	10.008	7.22	7.75	17.01	31.98		
Elaeocarpaceae									
Elaeocarpus cumingii									
Turcz.	N-179	11	0.985	2.06	1.71	1.67	5.44	b	с
Elaeocarpus sp. 15	N-619	9	0.280	1.44	1.40	0.48	3.31	b	u
Family total:		20	1.265	3.51	3.10	2.15	8.76	-	
Euphorbiaceae									
Bischhofia javanica Bl.	N-608	9	0.677	1.65	1.40	1.15	4.20	b	с
Claoxylon brachyandrum									
Pax & Hofm.	N-615	1	0.034	0.21	0.16	0.06	0.42	?	u
Homalanthus alpinus									
Elm.	N-193	1	0.009	0.21	0.16	0.02	0.38	b	u
Homalanthus rotundifolius									
Merr.	N-013	5	0.122	0.62	0.78	0.21	1.60	b	u
Macaranga bicolor									
MuellArg.	N-695	3	0.070	0.41	0.47	0.12	1.00	b	u
Macaranga tanarius									
(L.) M.A.	N-184	2	0.102	0.41	0.31	0.17	0.90	b	u
Macaranga sp. 03	N-049	2	0.119	0.41	0.31	0.20	0.92	b	u
Mallotus molissima									
(Geisel) A. Shaw	N-328	4	0.071	0.41	0.62	0.12	1.15	-	u
Family total:		27	1.204	4.33	4.21	2.05	10.57		
Fagaceae									
Lithocarpus sp. 17	N-550	6	0.490	1.03	0.93	0.83	2.79	m	c
Guttiferae									
Calophyllum									
blancoi Pl. & Tr.	N-596	2	0.066	0.41	0.31	0.11	0.83	b	c
Garcinia binucao Merr.	N-665	1	0.028	0.21	0.16	0.05	0.41	m	u
Garcinia brevirostris Merr.	N-640	12	1.029	2.06	1.86	1.75	5.67	b	c
Garcinia sp. 22	N-697	1	0.009	0.21	0.16	0.02	0.38	m	u
Family total:		16	1.132	2.89	2.48	1.92	7.29	-	

Table 1.	Continued.

Family Species	Collection Number	No. of trees	Basal area		Rel. dens.	Rel. dom.	I.V.	Disp. synd.	Crowr pos.
Icainaceae									
Platea excelsa Bl. var.									
borneensis (Heine) Sleum.	N-033	37	4.271	4.74	5.74	7.26	17.74	b	c
Lauraceae									
Actinodaphne sp. 01	N-669	1	0.023	0.21	0.16	0.04	0.40	b	c
Cinnamomum mercadoi									
Vid.	N-702	2	0.066	0.41	0.31	0.11	0.83	b	с
Litsea luzonica FVill.	N-653	56	7.241	4.33	8.68	12.31	25.32	b	с
Litsea quercoides Elm.	N-470	10	0.380	1.86	1.55	0.65	4.05	b	c
Litsea tomentosa Bl.	N-425	1	0.087	0.21	0.16	0.15	0.51	b	с
Litsea sp. 40	N-687	1	0.231	0.21	0.16	0.39	0.75	?	с
Family total:		70	7.798	7.01	10.85	13.25	31.11	-	
Legumenosae									
Archidendron clypearia									
(Jack) Nielsen	N-064	2	0.031	0.41	0.31	0.05	0.78	g	u
Loganiaceae								0	
<i>Fagraea ceilanica</i> Thunb.	N-693	1	0.039	0.21	0.16	0.07	0.43	?	u
Melastomaceae									
Astronia stapfii Kord.	N-451	3	0.092	0.62	0.47	0.16	1.24	?	u
Memecylon brachybotris Merr.	N-210	14	0.247			0.42	4.86		c
Memecylon cumingii Naud.	N-452	3	0.572			0.97	2.06		c
Memecylon lanceolatum	11 102	5	0.072	0.02	0	0.77	2.00	•	·
Blco.	N-208	17	0.340	2 89	2 64	0.58	6.10	h	u
Memecylon sp. 09	N-699	12	0.455			0.77	4.70		u
Family total:	1( 0))	49	1.706			2.90	18.95	-	u
Meliaceae									
Aglaia rimosa (Bl.) Merr.	N-228	1	0.032	0.21	0.16	0.06	0.42	b	с
0	N-575	4	0.032			0.53	1.77	b	c
sp. 04 Family total:	IN-375	5	0.312			0.55	2.19	0	C
Fainity total.		5	0.545	0.82	0.78	0.59	2.19		
Moraceae									
Ficus benjamina L.	N-632	2	2.523			4.29	5.01		c
Ficus congesta Roxb.	N-014	15	0.260			0.44	5.65		u
Ficus chrysolepis Miq	N-069	1	0.423	0.21	0.16	0.72	1.08	f	c
Ficus heteropleura Bl.	N-574	3	0.063	0.62	0.47	0.11	1.19	b	u
Ficus heteropoda Miq.	N-377	1	0.015			0.02	0.59	f	u
Ficus irisana Elm.	N-050	1	0.009	0.21	0.16	0.02	0.38	b	u
Ficus minahassae Miq.	N-045	1	0.035	0.21	0.16	0.06	0.42	b	u
Ficus septica Burm. f.	N-474	1	0.011	0.21	0.16	0.02	0.38	f	u
Ficus ulmifolia Lam.	N-032	4	0.051	0.82	0.62	0.09	1.53	b	u
Ficus variegata Bl.	N-379	2	0.052	0.41	0.31	0.09	0.81	f	u
Ficus sp. 18	N-052	2	0.033	0.41	0.31	0.06	0.78	b	c
Ficus sp. 19	N-595	1	0.011	0.21	0.16	0.02	0.38	f	u
Strebus glaber									
(Merr.) Corner	N-043	8	0.562	1.03	1.24	0.96	3.23	b	u
Family total:		42	4.048	8.05	6.55	6.90	21.43	•	

Table 1. Continued.

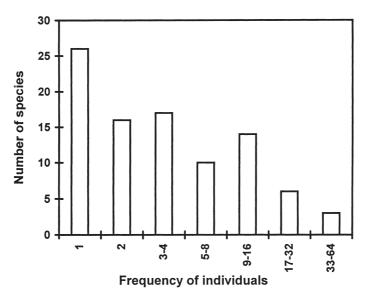
Myrtaceae       Syzygium garciae (Merr.)       Merr. & Perr.       N-447       2       0.196       0.41       0.31       0.33         Syzygium gracile (Korth.) Amsh.       N-388       22       1.015       3.71       3.41       1.72         Syzygium sp. 27       N-522       15       1.501       2.27       2.33       2.55         Syzygium sp. 67       N-698       3       0.275       0.62       0.47       0.47         Family total:       42       2.987       7.01       6.51       5.08       1         Podocarpaceae       Podocarpus imbricatus       Foxw.       N-094       1       0.012       0.21       0.16       0.02       9         Polygalaceae       Xantophyllum discolor       Chodat.       N-682       2       0.102       0.41       0.31       0.17       9         Rhamnaceae       Alphitonia excelsa       (Fenzl) Reiss. ex. End       N-156       4       0.205       0.41       0.62       0.35         Rosaceae       Prunus fragrans       (Elm.) Kalkm.       N-200       13       1.643       2.47       2.02       2.79       9         Rubiaceae       Nacclea lanzeolata       (Bl.) Merr.       N-532       23       1.302 </th <th>I.V.</th> <th>V.</th> <th>-</th> <th>Crowr pos.</th>	I.V.	V.	-	Crowr pos.	
Myristica ceylanica A. DC.       N-639       4 $0.237$ $0.82$ $0.62$ $0.40$ Myrtaceae       Syzygium garciae (Merr.)       Merr. & Perr.       N-447       2 $0.196$ $0.41$ $0.31$ $0.33$ Syzygium graciae (Korth.) Amsh.       N-388       22 $1.015$ $3.71$ $3.41$ $1.72$ Syzygium sp. 77       N-522       15 $1.501$ $2.27$ $0.47$ $0.47$ Family total:       Family total:       42 $2.987$ $7.01$ $6.51$ $5.08$ 1         Podocarpaceae       Podocarpaceae       Foxw.       N-094       1 $0.012$ $0.21$ $0.16$ $0.02$ $9.92$ Polygalaceae       Xattophyllum discolor       Chodat.       N-682       2 $0.102$ $0.41$ $0.31$ $0.17$ $9.83$ Rhamnaceae       Alphitonia excelsa       (Fenzl) Reiss. ex. End       N-156       4 $0.205$ $0.41$ $0.62$ $0.35$ Rosceae       Prunus fragrans       (Elm.) Kalkm.       N-200       13 $1.643$ $2.47$ $2.02$ $2.79$ $2.106$ $0.41$ $0.31$ <td></td> <td></td> <td></td> <td></td>					
Syzygium garciae (Merr.)       N-447       2       0.196       0.41       0.31       0.33         Syzygium graciae (Korth.) Amsh.       N-388       22       1.015       3.71       3.41       1.72         Syzygium sp. 27       N-522       15       1.501       2.27       2.33       2.55       5         Syzygium sp. 67       N-698       3       0.275       0.62       0.47       0.47         Family total:       42       2.987       7.01       6.51       5.08       1         Podocarpaceae       Podocarpaceae       Podocarpaceae       1       0.012       0.21       0.16       0.02       9         Polygalaceae       Xantophyllum discolor       Chodat.       N-682       2       0.102       0.41       0.31       0.17       1         Rhamnaceae       Alphitonia excelsa       (Fenzl) Reiss. ex. End       N-156       4       0.205       0.41       0.62       0.35         Rosaceae       Prunus fragrans       (Elm.) Kalkm.       N-200       13       1.643       2.47       2.02       2.79       1         Neonauclea calycina       (B1.) Merr.       N-641       2       0.149       0.41       0.31       0.25       1	1.85	1.85	b	c	
Merr. & Perr.         N-447         2         0.196         0.41         0.31         0.33           Syzygium gracile (Korth.) Amsh.         N-388         22         1.015         3.71         3.41         1.72           Syzygium sp. 27         N-522         15         1.501         2.27         2.33         2.55           Syzygium sp. 67         N-698         3         0.275         0.62         0.47         0.47           Family total:         -         42         2.987         7.01         6.51         5.08         1           Podocarpaceae         -         Foxw.         N-094         1         0.012         0.21         0.16         0.02         9           Polygalaceae         -         Chodat.         N-682         2         0.102         0.41         0.31         0.17         9           Rhamnaceae         -         Alphitonia excelsa         -					
Syzygium gracile (Korth.) Amsh.       N-388       22 $1.015$ $3.71$ $3.41$ $1.72$ Syzygium sp. 27       N-522 $15$ $1.501$ $2.27$ $2.33$ $2.55$ Syzygium sp. 67       N-698 $3$ $0.275$ $0.62$ $0.47$ $0.47$ Family total: $42$ $2.987$ $7.01$ $6.51$ $5.08$ $1$ Podocarpaceae       Podocarpus imbricatus       Foxw.       N-094 $1$ $0.012$ $0.21$ $0.16$ $0.02$ $9$ Polygalaceae       Xantophyllum discolor       Chodat.       N-682 $2$ $0.102$ $0.41$ $0.31$ $0.17$ $6$ Rhamnaceae       (Fenzl) Reiss. ex. End       N-156 $4$ $0.205$ $0.41$ $0.62$ $0.35$ Rosaceae       Prunus fragrans       (Elm.) Kalkm.       N-200 $13$ $1.643$ $2.47$ $2.02$ $2.79$ $2.79$ Rubiaceae       Nauclea langeolata       (B1.) Merr.       N-641 $2$ $0.149$ $0.41$ $0.31$ $0.25$ $0.56$ $0.47$ $0.16$ $0.25$ $0.55$					
Syzygium sp. 27       N-522       15 $1.501$ $2.27$ $2.33$ $2.55$ Syzygium sp. 67       N-698 $3$ $0.275$ $0.62$ $0.47$ $0.47$ Family total: $42$ $2.987$ $7.01$ $6.51$ $5.08$ $1$ Podocarpaceae       Foxw.       N-094 $1$ $0.012$ $0.21$ $0.16$ $0.02$ $0.02$ Polygalaceae       Xantophyllum discolor       Chodat.       N-682 $2$ $0.102$ $0.41$ $0.31$ $0.17$ $6.51$ $5.08$ $1$ Rhamnaceae       Alphitonia excelsa       (Fenzl) Reiss. ex. End       N-156 $4$ $0.205$ $0.41$ $0.62$ $0.35$ Rosaceae       Prunus fragrans       (Elm.) Kalkm.       N-200 $13$ $1.643$ $2.47$ $2.02$ $2.79$ $7.01$ Rubiaceae       Nauclea lanzeolata       (Bl.) Merr.       N-532 $23$ $1.302$ $3.51$ $3.57$ $2.21$ $7.06$ Neonauclea calycina       (Bartl.) Merr.       N-641 $2$ $0.149$ $0.41$ $0.31$ $0.25$ $7.66$ <td>1.06</td> <td>1.06</td> <td>b</td> <td>с</td>	1.06	1.06	b	с	
Syzygium sp. 67       N-698       3 $0.275$ $0.62$ $0.47$ $0.47$ Family total:       42 $2.987$ $7.01$ $6.51$ $5.08$ $1$ Podocarpaceae       Podocarpus imbricatus       Foxw.       N-094 $1$ $0.012$ $0.21$ $0.16$ $0.02$ $9.16$ Polygalaceae       Xantophyllum discolor       Chodat.       N-682 $2$ $0.102$ $0.41$ $0.31$ $0.17$ $6.51$ $5.08$ $1$ Rhamnaceae       Alphitonia excelsa       (Fenzl) Reiss. ex. End       N-156 $4$ $0.205$ $0.41$ $0.62$ $0.35$ Rosaceae       Prunus fragrans       (Elm.) Kalkm.       N-200 $13$ $1.643$ $2.47$ $2.02$ $2.79$ $7.01$ $6.51$ $5.08$ $1.017$ $7.01$ $6.51$ $5.08$ $1.017$ $7.01$ $6.51$ $5.02$ $7.01$ $6.51$ $5.02$ $7.01$ $6.51$ $5.08$ $1.017$ $7.01$ $6.51$ $5.08$ $1.017$ $7.01$ $6.51$ $5.02$ $7.01$ $6.51$ $7.01$ $6.51$ $7.01$	8.85	8.85	b	c	
Family total: $42$ $2.987$ $7.01$ $6.51$ $5.08$ $1$ PodocarpaceaePodocarpus imbricatusFoxw.N-0941 $0.012$ $0.21$ $0.16$ $0.02$ PolygalaceaeXantophyllum discolorChodat.N-6822 $0.102$ $0.41$ $0.31$ $0.17$ RhamnaceaeAlphitonia excelsa(Enzl) Reiss. ex. EndN-1564 $0.205$ $0.41$ $0.62$ $0.35$ RosaceaePrunus fragrans(Elm.) Kalkm.N-20013 $1.643$ $2.47$ $2.02$ $2.79$ RubiaceaeNauclea lanzeolata(Bartl.) Merr.N-6412 $0.149$ $0.41$ $0.31$ $0.25$ Neonauclea calycina(Bartl.) Merr.N-6862 $0.106$ $0.41$ $0.31$ $0.25$ Neonauclea sp. 10N-5391 $0.038$ $0.21$ $0.16$ $0.01$ $0$ sp. 02N-6862 $0.106$ $0.47$ $0.16$ Sp. 02N-6862 $0.008$ $0.21$ $0.16$ $0.01$ $0$ SpindaceaeGuicope triphylla(Lam.) Merr.N-3821 $0.008$ $0.21$ $0.16$ $0.01$ $0$ <td co<="" td=""><td>7.14</td><td>7.14</td><td>b</td><td>c</td></td>	<td>7.14</td> <td>7.14</td> <td>b</td> <td>c</td>	7.14	7.14	b	c
Podocarpaceae Podocarpus imbricatus Foxw.N-09410.0120.010.010.01Polygalaceae Xantophyllum discolor Chodat.N-68220.1020.410.310.17Rhamnaceae 		1.55	b	с	
Podocarpus imbricatus       N-094       1       0.012       0.21       0.16       0.02         Polygalaceae       Xantophyllum discolor       Chodat.       N-682       2       0.102       0.41       0.31       0.17       0.17         Rhamnaceae       Alphitonia excelsa       (Fenzl) Reiss. ex. End       N-156       4       0.205       0.41       0.62       0.35         Rosaceae       Prunus fragrans       (Elm.) Kalkm.       N-200       13       1.643       2.47       2.02       2.79       0.102         Rubiaceae       Nauclea lanzeolata       (B1.) Merr.       N-200       13       1.643       2.47       2.02       2.79       0.102         Neonauclea calycina       (Bartl.) Merr.       N-532       23       1.302       3.51       3.57       2.21       0.06         sp. 10       N-539       1       0.038       0.21       0.16       0.06       0.99       0.2       N-686       2       0.106       0.41       0.31       0.18       0.93       0.16       0.06       0.16       0.06       0.16       0.62       0.47       0.16       0.16       0.61       0.51       0.51       1.643       2.88       1       1.692       5.15<	18.60	8.60			
Foxw.N-0941 $0.012$ $0.21$ $0.16$ $0.02$ Polygalaceae Xantophyllum discolor Chodat.N-6822 $0.102$ $0.41$ $0.31$ $0.17$ Rhamnaceae Alphitonia excelsa (Fenzl) Reiss. ex. EndN-1564 $0.205$ $0.41$ $0.62$ $0.35$ Rosaceae Prunus fragrans (Elm.) Kalkm.N-20013 $1.643$ $2.47$ $2.02$ $2.79$ Rubiaceae Nauclea lanzeolata (B1.) Merr. (Bartl.) Merr.N-532 $23$ $1.302$ $3.51$ $3.57$ $2.21$ Neonauclea calycina (Bartl.) Merr.N-6412 $0.149$ $0.41$ $0.31$ $0.25$ Neonauclea sp. 10N-5391 $0.038$ $0.21$ $0.16$ $0.06$ sp. 02N-6862 $0.106$ $0.41$ $0.31$ $0.18$ sp. 13N-0383 $0.096$ $0.62$ $0.47$ $0.16$ Family total:31 $1.692$ $5.15$ $4.81$ $2.88$ $1$ Rutaceae Melicope triphylla (Lam.) Merr.N-3821 $0.008$ $0.21$ $0.16$ $0.01$ $0$ Sapindaceae Guioa pleuropteris (B1.) Radlk.N-0352 $0.052$ $0.41$ $0.31$ $0.09$ $0$ Pometia pinnata J.R. & G. ForstN-174 $6$ $0.454$ $1.03$ $0.93$ $0.77$ $2$ Sapotaceae					
Polygalaceae Xantophyllun discolor Chodat.       N-682       2       0.102       0.41       0.31       0.17         Rhamnaceae Alphitonia excelsa (Fenzl) Reiss. ex. End       N-156       4       0.205       0.41       0.62       0.35         Rosaceae Prunus fragrans (Elm.) Kalkm.       N-200       13       1.643       2.47       2.02       2.79         Rubiaceae Nauclea lanzeolata (B1.) Merr. var. gracilis Ridsd.       N-532       23       1.302       3.51       3.57       2.21         Neonauclea calycina (Bartl.) Merr.       N-641       2       0.149       0.41       0.31       0.25         Neonauclea sp. 10       N-539       1       0.038       0.21       0.16       0.06         sp. 02       N-686       2       0.106       0.41       0.31       0.18       0.18         sp. 13       N-038       3       0.096       0.62       0.47       0.16         Family total:       31       1.692       5.15       4.81       2.88       1         Rutaceae <i>Melicope triphylla</i> (Lam.) Merr.       N-382       1       0.008       0.21       0.16       0.01       0         Sapindaceae Guioa pleuropteris (B1.) Radlk.       N-035					
Xantophyllum discolor Chodat.N-6822 $0.102$ $0.41$ $0.31$ $0.17$ Rhamnaceae Alphitonia excelsa (Fenzl) Reiss. ex. EndN-1564 $0.205$ $0.41$ $0.62$ $0.35$ Rosaceae Prunus fragrans (Elm.) Kalkm.N-20013 $1.643$ $2.47$ $2.02$ $2.79$ Rubiaceae Nauclea lanzeolata (B1.) Merr. var. gracilis Ridsd.N-532 $23$ $1.302$ $3.51$ $3.57$ $2.21$ Neonauclea calycina (Bartl.) Merr.N-641 $2$ $0.149$ $0.41$ $0.31$ $0.25$ Neonauclea sp. 10N-5391 $0.038$ $0.21$ $0.16$ $0.06$ sp. 02N-6862 $0.106$ $0.41$ $0.31$ $0.18$ sp. 13N-0383 $0.096$ $0.62$ $0.47$ $0.16$ Family total:Tamily total: $31$ $1.692$ $5.15$ $4.81$ $2.88$ $1$ Rutaceae Melicope triphylla (Lam.) Merr.N-3821 $0.008$ $0.21$ $0.16$ $0.01$ $0$ Sapindaceae Guioa pleuropteris (B1.) Radlk.N-0352 $0.052$ $0.41$ $0.31$ $0.09$ $0$ Pometia pinnata J.R. & G. ForstN-174 $6$ $0.454$ $1.03$ $0.93$ $0.77$ $2$ SapotaceaeSapotaceaeSapotaceae $0.505$ $1.44$ $1.24$ $0.86$ $3$	0.38	0.38	g	с	
Chodat.N-6822 $0.102$ $0.41$ $0.31$ $0.17$ Rhamnaceae Alphitonia excelsa (Fenzl) Reiss. ex. EndN-1564 $0.205$ $0.41$ $0.62$ $0.35$ Rosaceae Prunus fragrans (Elm.) Kalkm.N-20013 $1.643$ $2.47$ $2.02$ $2.79$ Rubiaceae Nauclea lanzeolata (B1.) Merr.N-53223 $1.302$ $3.51$ $3.57$ $2.21$ Neonauclea calycina (Bartl.) Merr.N-6412 $0.149$ $0.41$ $0.31$ $0.25$ Neonauclea calycina (Bartl.) Merr.N-6412 $0.149$ $0.41$ $0.31$ $0.25$ Neonauclea sp. 10N-5391 $0.038$ $0.21$ $0.16$ $0.06$ sp. 02N-6862 $0.106$ $0.41$ $0.31$ $0.18$ sp. 13N-0383 $0.096$ $0.62$ $0.47$ $0.16$ Family total:31 $1.692$ $5.15$ $4.81$ $2.88$ $1$ Rutaceae Guica pleuropteris (B1.) Radlk.N-0352 $0.052$ $0.41$ $0.31$ $0.09$ $0$ Pometia pinnata J.R. & G. Forst Family total:N-174 $6$ $0.454$ $1.03$ $0.93$ $0.77$ $2$ SapotaceaeSapotaceaeSapotaceaeSapotaceae $3.54$ $1.44$ $1.24$ $0.86$ $3$					
Rhamnaceae       Alphitonia excelsa         (Fenzl) Reiss. ex. End       N-156       4 $0.205$ $0.41$ $0.62$ $0.35$ Rosaceae       Prunus fragrans       (Elm.) Kalkm.       N-200       13 $1.643$ $2.47$ $2.02$ $2.79$ Rubiaceae       Nauclea lanzeolata       (Bl.) Merr.       var. gracilis Ridsd.       N-532 $23$ $1.302$ $3.51$ $3.57$ $2.21$ Neonauclea calycina       (Bartl.) Merr.       N-641 $2$ $0.149$ $0.41$ $0.31$ $0.25$ Neonauclea sp. 10       N-539 $1$ $0.038$ $0.21$ $0.16$ $0.06$ sp. 02       N-686 $2$ $0.106$ $0.41$ $0.31$ $0.18$ sp. 13       N-038 $3$ $0.096$ $0.62$ $0.47$ $0.16$ Guica pleuropteris       (B1.) Radlk.       N-035 $2$ $0.052$ $0.41$ $0.31$ $0.09$ $0$ Pometia pinnata       J.R. & G. Forst       N-174 $6$ $0.454$ $1.03$ $0.93$ $0.77$ $2$ Sapotaceae       Sapotaceae $0.50$					
Alphitonia excelsa (Fenzl) Reiss. ex. EndN-1564 $0.205$ $0.41$ $0.62$ $0.35$ Rosaceae Prunus fragrans (Elm.) Kalkm.N-20013 $1.643$ $2.47$ $2.02$ $2.79$ Rubiaceae Nauclea lanzeolata (B1.) Merr. var. gracilis Ridsd.N-532 $23$ $1.302$ $3.51$ $3.57$ $2.21$ Neonauclea calycina (Bartl.) Merr.N-641 $2$ $0.149$ $0.41$ $0.31$ $0.25$ Neonauclea calycina (Bartl.) Merr.N-641 $2$ $0.149$ $0.41$ $0.31$ $0.25$ Neonauclea sp. 10N-539 $1$ $0.038$ $0.21$ $0.16$ $0.06$ sp. 02N-686 $2$ $0.106$ $0.41$ $0.31$ $0.18$ sp. 13N-038 $3$ $0.096$ $0.62$ $0.47$ $0.16$ Guica pleuropteris (B1.) Radlk.N-352 $1$ $0.008$ $0.21$ $0.16$ $0.01$ $0$ Pometia pinnata J.R. & G. ForstN-174 $6$ $0.454$ $1.03$ $0.93$ $0.77$ $2$ SapotaceaeSapotaceaeSapotaceae $0.505$ $1.44$ $1.24$ $0.86$ $3$	0.90	0.90	b	u	
(Fenzl) Reiss. ex. EndN-1564 $0.205$ $0.41$ $0.62$ $0.35$ RosaceaePrunus fragrans(Elm.) Kalkm.N-20013 $1.643$ $2.47$ $2.02$ $2.79$ RubiaceaeNauclea lanzeolata(B1.) Merr.var. gracilis Ridsd.N-532 $23$ $1.302$ $3.51$ $3.57$ $2.21$ Neonauclea calycina(Bartl.) Merr.N-641 $2$ $0.149$ $0.41$ $0.31$ $0.25$ Neonauclea sp. 10N-539 $1$ $0.038$ $0.21$ $0.16$ $0.06$ sp. 02N-686 $2$ $0.106$ $0.41$ $0.31$ $0.18$ sp. 13N-038 $3$ $0.096$ $0.62$ $0.47$ $0.16$ Family total: $31$ $1.692$ $5.15$ $4.81$ $2.88$ $1$ RutaceaeMelicope triphylla(Lam.) Merr.N-382 $1$ $0.008$ $0.21$ $0.16$ $0.01$ $0$ SapindaceaeGuioa pleuropteris(B1.) Radlk.N-035 $2$ $0.052$ $0.41$ $0.31$ $0.09$ $0$ Pometia pinnataJ.R. & G. ForstN-174 $6$ $0.454$ $1.03$ $0.93$ $0.77$ $2$ Sapotaceae					
Rosaceae Prunus fragrans (Elm.) Kalkm.N-200131.6432.472.022.79Rubiaceae Nauclea lanzeolata (B1.) Merr. var. gracilis Ridsd.N-532231.3023.513.572.21Neonauclea calycina (Bartl.) Merr.N-64120.1490.410.310.25Neonauclea calycina (Bartl.) Merr.N-64120.1490.410.310.25Neonauclea sp. 10N-53910.0380.210.160.06sp. 02N-68620.1060.410.310.18sp. 13N-03830.0960.620.470.16Family total:Rutaceae Melicope triphylla (Lam.) Merr.N-38210.0080.210.160.010Sapindaceae Guioa pleuropteris (B1.) Radlk.N-03520.0520.410.310.090Pometia pinnata J.R. & G. ForstN-17460.4541.030.930.772Sapotaceae <td></td> <td></td> <td></td> <td></td>					
Prinus fragrans         (Elm.) Kalkm.       N-200       13       1.643       2.47       2.02       2.79         Rubiaceae       Nauclea lanzeolata       (B1.) Merr.       var. gracilis Ridsd.       N-532       23       1.302       3.51       3.57       2.21       1.302         Neonauclea calycina       (Bartl.) Merr.       N-641       2       0.149       0.41       0.31       0.25       1.302       1.31       0.16       0.06       1.31       0.149       0.41       0.31       0.25       1.302       1.31       0.16       0.06       1.31       0.18       1.31       0.18       1.31       0.18       1.31       0.18       1.31       0.18       1.31       0.18       1.31       0.16       0.06       1.31       0.18       1.31       0.18       1.31       0.18       1.31       0.18       1.31       1.16       1.31       0.18       1.31       1.43       1.43       1.43       1.31       1.31       1.33 <td>1.38</td> <td>1.38</td> <td>b</td> <td>u</td>	1.38	1.38	b	u	
(Elm.) Kalkm.N-200131.6432.472.022.79Rubiaceae Nauclea lanzeolata (B1.) Merr. var. gracilis Ridsd.N-532231.302 $3.51$ $3.57$ $2.21$ Neonauclea calycina (Bartl.) Merr.N-6412 $0.149$ $0.41$ $0.31$ $0.25$ Neonauclea sp. 10N-5391 $0.038$ $0.21$ $0.16$ $0.06$ sp. 02N-6862 $0.106$ $0.41$ $0.31$ $0.18$ sp. 13N-0383 $0.096$ $0.62$ $0.47$ $0.16$ Rutaceae Melicope triphylla (Lam.) Merr.N-3821 $0.008$ $0.21$ $0.16$ $0.01$ $0$ Sapindaceae Guioa pleuropteris (B1.) Radlk.N-0352 $0.052$ $0.41$ $0.31$ $0.09$ $0$ Pometia pinnata J.R. & G. ForstN-174 $6$ $0.454$ $1.03$ $0.93$ $0.77$ $2$ SapotaceaeSapotaceaeSapotaceaeSapotaceae $0.505$ $1.44$ $1.24$ $0.86$ $3$					
Rubiaceae       Nauclea lanzeolata         (B1.) Merr.       var. gracilis Ridsd.       N-532       23       1.302       3.51       3.57       2.21         Neonauclea calycina       (Bartl.) Merr.       N-641       2       0.149       0.41       0.31       0.25         Neonauclea calycina       (Bartl.) Merr.       N-641       2       0.149       0.41       0.31       0.25         Neonauclea sp. 10       N-539       1       0.038       0.21       0.16       0.06         sp. 02       N-686       2       0.106       0.41       0.31       0.18         sp. 13       N-038       3       0.096       0.62       0.47       0.16         Family total:       31       1.692       5.15       4.81       2.88       1         Rutaceae       Melicope triphylla       (Lam.) Merr.       N-382       1       0.008       0.21       0.16       0.01       0         Sapindaceae       Guioa pleuropteris       (Bl.) Radlk.       N-035       2       0.052       0.41       0.31       0.09       0         Pometia pinnata       J.R. & G. Forst       N-174       6       0.454       1.03       0.93       0.77       2					
Nauclea lanzeolata         (B1.) Merr.         var. gracilis Ridsd.       N-532       23       1.302       3.51       3.57       2.21         Neonauclea calycina         (Bartl.) Merr.       N-641       2       0.149       0.41       0.31       0.25         Neonauclea sp. 10       N-539       1       0.038       0.21       0.16       0.06         sp. 02       N-686       2       0.106       0.41       0.31       0.18         sp. 13       N-038       3       0.096       0.62       0.47       0.16         Family total:       31       1.692       5.15       4.81       2.88       1         Rutaceae       Melicope triphylla       (Lam.) Merr.       N-382       1       0.008       0.21       0.16       0.01       0         Sapindaceae       Guioa pleuropteris       (B1.) Radlk.       N-035       2       0.052       0.41       0.31       0.09       0         Pometia pinnata       J.R. & G. Forst       N-174       6       0.454       1.03       0.93       0.77       2         Sapotaceae       Sapotaceae       Sapotaceae       Sapotaceae       Sapotaceae       Sapotaceae       Sapota	7.28	7.28	b	с	
(Bl.) Merr. var. gracilis Ridsd.N-53223 $1.302$ $3.51$ $3.57$ $2.21$ Neonauclea calycina (Bartl.) Merr.N-6412 $0.149$ $0.41$ $0.31$ $0.25$ Neonauclea sp. 10N-5391 $0.038$ $0.21$ $0.16$ $0.06$ sp. 02N-6862 $0.106$ $0.41$ $0.31$ $0.18$ sp. 13N-0383 $0.096$ $0.62$ $0.47$ $0.16$ Family total:Rutaceae Melicope triphylla (Lam.) Merr.N-3821 $0.008$ $0.21$ $0.16$ $0.01$ $0$ Sapindaceae Guioa pleuropteris (Bl.) Radlk.N-0352 $0.052$ $0.41$ $0.31$ $0.09$ $0$ Pometia pinnata J.R. & G. ForstN-174 $6$ $0.454$ $1.03$ $0.93$ $0.77$ $2$ Sapotaceae					
var. gracilis Ridsd.       N-532       23       1.302       3.51       3.57       2.21         Neonauclea calycina       (Bartl.) Merr.       N-641       2       0.149       0.41       0.31       0.25         Neonauclea sp. 10       N-539       1       0.038       0.21       0.16       0.06         sp. 02       N-686       2       0.106       0.41       0.31       0.18         sp. 13       N-038       3       0.096       0.62       0.47       0.16         Family total:       31       1.692       5.15       4.81       2.88       1         Rutaceae       Melicope triphylla       (Lam.) Merr.       N-382       1       0.008       0.21       0.16       0.01       0         Sapindaceae       Guioa pleuropteris       (Bl.) Radlk.       N-035       2       0.052       0.41       0.31       0.09       0         Pometia pinnata       J.R. & G. Forst       N-174       6       0.454       1.03       0.93       0.77       2         Sapotaceae       Sapotaceae       3       3       0.505       1.44       1.24       0.86       3					
Neonauclea calycina         (Bartl.) Merr.       N-641       2       0.149       0.41       0.31       0.25         Neonauclea sp. 10       N-539       1       0.038       0.21       0.16       0.06         sp. 02       N-686       2       0.106       0.41       0.31       0.18         sp. 13       N-038       3       0.096       0.62       0.47       0.16         Family total:       31       1.692       5.15       4.81       2.88       1         Rutaceae       Melicope triphylla       (Lam.) Merr.       N-382       1       0.008       0.21       0.16       0.01       0         Sapindaceae       Guioa pleuropteris       (B1.) Radlk.       N-035       2       0.052       0.41       0.31       0.09       0         Pometia pinnata       J.R. & G. Forst       N-174       6       0.454       1.03       0.93       0.77       2         Sapotaceae       Sapotaceae       Sapotaceae       3       0.505       1.44       1.24       0.86       3	0.00				
$\begin{array}{c ccccccccccccccccccccccccccccccccccc$	9.28	9.28	W	c	
Neonauclea sp. 10       N-539       1       0.038       0.21       0.16       0.06         sp. 02       N-686       2       0.106       0.41       0.31       0.18         sp. 13       N-038       3       0.096       0.62       0.47       0.16         Family total:       31       1.692       5.15       4.81       2.88       1         Rutaceae       Melicope triphylla       1       0.008       0.21       0.16       0.01       0         Sapindaceae       Guioa pleuropteris       0.035       2       0.052       0.41       0.31       0.09       0         Pometia pinnata       J.R. & G. Forst       N-174       6       0.454       1.03       0.93       0.77       2         Sapotaceae       Sapotaceae       Sapotaceae       3       0.505       1.44       1.24       0.86       3	0.00	0.00			
sp. 02       N-686       2       0.106       0.41       0.31       0.18         sp. 13       N-038       3       0.096       0.62       0.47       0.16         Family total:         Family total:       31       1.692       5.15       4.81       2.88       1         Rutaceae         Melicope triphylla         (Lam.) Merr.       N-382       1       0.008       0.21       0.16       0.01       0         Sapindaceae       Guioa pleuropteris       0       0.052       0.41       0.31       0.09       0         Pometia pinnata       J.R. & G. Forst       N-174       6       0.454       1.03       0.93       0.77       2         Sapotaceae       Sapotaceae       3       0.505       1.44       1.24       0.86       3	0.98		W	с	
sp. 13       N-038       3       0.096       0.62       0.47       0.16         Family total:       31       1.692       5.15       4.81       2.88       1         Rutaceae       Melicope triphylla       (Lam.) Merr.       N-382       1       0.008       0.21       0.16       0.01       0         Sapindaceae       Guioa pleuropteris       0.018       0.21       0.16       0.01       0         Pometia pinnata       J.R. & G. Forst       N-174       6       0.454       1.03       0.93       0.77       2         Sapotaceae       Sapotaceae       Sapotaceae       3       0.505       1.44       1.24       0.86       3	0.43		w	c	
Family total:       31       1.692       5.15       4.81       2.88       1         Rutaceae       Melicope triphylla       (Lam.) Merr.       N-382       1       0.008       0.21       0.16       0.01       0         Sapindaceae       Guioa pleuropteris       0       0.052       0.41       0.31       0.09       0         Pometia pinnata       J.R. & G. Forst       N-174       6       0.454       1.03       0.93       0.77       2         Sapotaceae       Sapotaceae       3       3       3       3       3       3	0.90		W Q	с	
Rutaceae         Melicope triphylla         (Lam.) Merr.       N-382       1       0.008       0.21       0.16       0.01       0         Sapindaceae       Guioa pleuropteris       0.018       0.21       0.16       0.01       0         Pometia pinnata       J.R. & G. Forst       N-174       6       0.454       1.03       0.93       0.77       2         Family total:       8       0.505       1.44       1.24       0.86       3		1.25	- ′	u	
Melicope triphylla         (Lam.) Merr.       N-382       1       0.008       0.21       0.16       0.01       0         Sapindaceae       Guioa pleuropteris       0.01       0       0       0       0         Bl.) Radlk.       N-035       2       0.052       0.41       0.31       0.09       0         Pometia pinnata       J.R. & G. Forst       N-174       6       0.454       1.03       0.93       0.77       2         Family total:       8       0.505       1.44       1.24       0.86       3	12.84	2.84			
(Lam.) Merr.       N-382       1       0.008       0.21       0.16       0.01       0         Sapindaceae       Guioa pleuropteris       0.01       0					
Sapindaceae         Guioa pleuropteris         (Bl.) Radlk.       N-035       2       0.052       0.41       0.31       0.09       0         Pometia pinnata       J.R. & G. Forst       N-174       6       0.454       1.03       0.93       0.77       2         Family total:       8       0.505       1.44       1.24       0.86       3	0.27	27	0		
Guioa pleuropteris       0.052       0.41       0.31       0.09       0         Pometia pinnata       J.R. & G. Forst       N-174       6       0.454       1.03       0.93       0.77       2         Family total:       8       0.505       1.44       1.24       0.86       3	0.37	.37	?	u	
(Bl.) Radlk.       N-035       2       0.052       0.41       0.31       0.09       0         Pometia pinnata       J.R. & G. Forst       N-174       6       0.454       1.03       0.93       0.77       2         Barnily total:       8       0.505       1.44       1.24       0.86       3					
Pometia pinnata         N-174         6         0.454         1.03         0.93         0.77         2           J.R. & G. Forst         Family total:         8         0.505         1.44         1.24         0.86         3           Sapotaceae         Sapotaceae	0.01	01	h		
J.R. & G. Forst N-174 6 0.454 1.03 0.93 0.77 2 Family total: 8 0.505 1.44 1.24 0.86 3 Sapotaceae	0.81	.01	b	u	
Family total:         8         0.505         1.44         1.24         0.86         3           Sapotaceae                    3                3                3                3                3               3                3                        3                3                3	2 72	73	b	0	
1	2.73 3.54		0	с	
1					
$r_{10}$	15 00	5 00	m	0	
				c	
1 1		8.42		c	
Pouteria sp. 30         N-152         13         0.507         2.06         2.02         0.86           Family total:         58         6.090         9.90         8.99         10.35         2		4.94		u	

1026
------

Tal	ble	1.	Continued.
-----	-----	----	------------

Family Species	Collection Number	No. of trees	Basal area		Rel. dens.	Rel. dom.	I.V.	Disp. synd.	Crown pos.
Saxifragaceae								_	
Polyosma verticilliata Merr.	N-523	1	0.006	0.21	0.16	0.01	0.37	b	u
Staphyliaceae <i>Turpinia ovalifolia</i> Elm.	N-023	22	2 1 1 5	3 51	3.41	3 59	10.51	h	с
Symplocaceae	1025	22	2.115	5.51	5.41	5.57	10.51	U	C
Symplocus cochinchinensis (Lour.) Moore ssp. cochinchinensis vat. philippinensis									
(Brand) Noot.	N-659	1	0.038	0.21	0.16	0.06	0.43	?	c
Symplocus ophirensis									
Clarke	N-654	16	0.821			1.40	6.35	b	u
Family total:		17	0.859	2.68	2.64	1.46	6.78		
Theaceae									
Eurya acuminata D.C.	N-700	3	0.160	0.00	0.47	0.27	0.74	?	u
Ternstroemia megacarpa									
Merr.	N-215	9	1.060	1.44	1.40	1.80	4.64	b	c
Family total:		12	1.220	1.44	1.86	2.07	5.38	-	
Tiliaceae									
Microcus stylocarpa									
(Warb.) Burret	N-044	1	0.022	0.21	0.16	0.04	0.40	b	u
Grewia multiflora Juss.	N-194	1	0.016			0.03		b	u
Family total:		2	0.037	0.41	0.31	0.06	0.79	-	
Urticaceae									
Dendrocine stimulans (L.f.) Chew	N-173	2	0.022	0.41	0.31	0.05	0.78	b	
<i>Leucosyke capitellana</i>	IN-175	Z	0.052	0.41	0.51	0.05	0.78	D	u
(Poir.) Wedd.	N-139	1	0.007	0.21	0.16	0.01	0.37	f	U
Family total:		3	0.039			0.07	1.15	-	U
······································		-							
Verbenaceae									
Clerodendron brachyanthum									
Schauer	N-690	1	0.011	0.21	0.16	0.02	0.38	b	u
Grand total:		645	58.8	100	100	100	300		

*polysperma* with only 16 individuals but 10% relative dominance. An individual of *Shorea polysperma* also had the largest DBH on the plot (180 cm). Other large canopy trees with a DBH of more than 100 cm were *Palaquium* sp., *Canarium asperum*, and *Platea excelsa*.



*Figure 3.* The distribution of the number of tree species in  $\log_2$  frequency classes from a 1 ha inventory plot.

#### Ecological aspects

Fifty-one species were ranked as canopy species, whereas the understory layer consisted of 41 tree species. The understory is mainly composed of species belonging to six families: Euphorbiaceae, Melastomaceae, Moraceae, Myricaceae, Symplocaceae, and Tiliaceae, whereas the important canopy species were members of the families Burseraceae, Lauraceae, Sapotaceae and Dipterocarpaceae.

Trees relying on zoochory for seed dispersal in the canopy and understory accounted for 76% and 96% relative importance, respectively (Figure 4). Wind dispersed species were found only among the canopy species, whereas species with a fruitbat dispersal syndrome were confined to the understory. Trees with bird dispersal syndromes were predominant in both layers.

## Discussion

The widespread use of 1 ha inventory plots and a lower plant size limit of 10 cm DBH allows comparisons of a number of features and statistics with other studies. The basal area in this study is among the highest values reported for a tropical rainforest while the tree density is relatively low which indicates that this forest is in a highly mature stage. Both values are comparable with those of mature dipterocarp lowland forests. A similarly high value for basal area, however, has also been found even at elevations of 2300 m (Pipoly and Madulid 1998), indicating that this measure is not much influenced by altitude. Species richness of this study is in the lower

Species			
Litsea luzonica FVill.	Lauraceae	25.32	(8.4)
Canarium aperum Benth.	Burseraceae	21.85	(15.7)
Platea excelsa Bl.	Icainaceae	17.74	(21.6)
Palaquium sp. 85	Sapotaceae	15.88	(26.9)
Shorea polysperma (Blco.) Merr.	Dipterocarpaceae	15.56	(35.6)
Turpinia ovalifolia Elm.	Staphyliaceae	10.51	(30.4)
Nauclea lanceolata (Bl.) Merr.	Rubiaceae	9.28	(38.7)
Syzygium gracile (Korth.) Amsh.	Myrtaceae	8.85	(41.7)
Palaquium sp. 33	Sapotaceae	8.42	(44.5)
Parashorea melaanoan (Bl.) Merr.	Dipterocarpaceae	7.74	(47.1)
Families			
Dipterocarpaceae Total		31.98	(10.7)
Lauraceae Total		31.11	(21.0)
Sapotaceae Total		29.24	(30.8)
Burseraceae Total		23.15	(38.5)
Moraceae Total		21.43	(45.6)
Melastomaceae Total		18.95	(52.0)
Myrtaceae Total		18.60	(58.2)
Icainaceae Total		17.74	(64.1)
Rubiaceae Total		12.84	(68.3)
Euphorbiaceae Total		10.57	(71.8)

*Table 2.* Importance values of the 10 most important species and families. Cumulative percentage of importance values are given in parenthesis.

range of values reported for Southeast Asian forests, where the number of species per hectare is typically between 100 and 150 (Whitmore 1995). This, however, is not surprising, since the species richness generally declines with altitude. In a montane forest at 2300 m elevation only 43 species per hectare were encountered by Pipoly and Madulid (1998).

A comparison of diversity measures with other studies in Southeast Asia is somewhat difficult due to the heterogeneity in criteria and methods used. The three diversity indices are only available for one other study in Malaysia (Newbery et al. 1992) and a number of studies in neotropical forests compiled by Bongers et al. (1988). The relatively high equitability index, which describes evenness of abundance of species regardless of the number of species, suggests that no tree species clearly dominates the plot. Shannon's entropy in this study was among the highest reported, while the Simpson-index, which gives more weight to more abundant species was relatively low, compared to other studies. This indicates, that the species diversity in this forest is to a large extent due to rare species, which can also be seen in Figure 3. In summary no single species clearly dominates the plot, few species are exceptionally frequent and many species are exceptionally rare.

This forest community belongs to the transition zone between the lowland evergreen rainforest and the lower montane forests. It has floristic elements of both forest formations. The presence of Symplocaceae, Cunnoniaceae, Elaeocarpaceae and Laur-

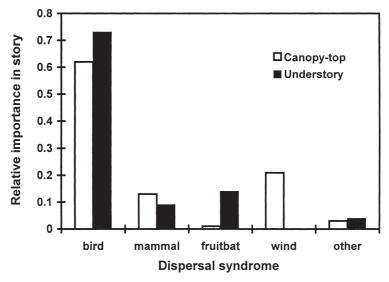


Figure 4. Relative importance of dispersal syndromes for trees of the canopy and trees in the understory.

aceae, and the absence of Leguminosae and Pterocarpaceae are characteristics of the montane forest zone described by Penafiel (1980) and Merlin and Juvik (1994). Nonetheless, this forest is also distinguished from the lower montane forests by its height and the presence of very large buttressed trees. It lacks the high importance of *Lithocarpus* species and conifers described for the lower montane oak–laurel zone by Brown (1919). In addition the presence of Dipterocarpaceae is untypical for lower montane forests, although they are not as frequent as in lowland forests, where they usually account for more than half of the basal area (Whitmore 1984).

Although young trees somewhat obscure the layering of the canopy, two layers can be distinguished in this forest community. The understory comprises fewer species and fewer families than the canopy layer. Whereas it is not uncommon that the understory is dominated by a few species-rich families, this layer normally accounts for most of the species-richness in Southeast Asian lowland forests. The canopy trees usually consist of a relatively small number of species (Kartawinata et al. 1981; Proctor et al. 1983; Newbery et al. 1992). The size limit of 10 cm DBH in this inventory may exclude some understory trees, but our method of distinguishing canopy and understory species is thought to favor a classification of a species as understory tree over a classification as canopy species.

Dispersal syndromes are only useful for a broad assessment of an ecosystem as wildlife habitat, since they are predictive only within certain limits (Howe 1986). Some fruits with bird dispersal syndromes, for example, are also utilized by fruit bats and other mammals. Nonetheless, the great importance of zoochory suggests that for the maintenance of this forest community it is crucial not only to prevent further cutting of trees but also to preserve the remaining frugivore populations. In a

detailed study with a limited number of tree species we found that particularly latesuccessional tree species of the genera *Aglaia*, *Myristica*, and *Dillenia* depend on highly endangered frugivores for seed dispersal (Hamann and Curio 1999).

## Acknowledgements

This is publication No. 6 of the Philippine Endemic Species Conservation Project of the Frankfurt Zoological Society. The study was carried out under the aegis of a memorandum of agreement between the Department of Environment and Natural Resources of the Philippines and the Ruhr-University Bochum, Germany and was funded by the Frankfurt Zoological Society, German Ornithologist's Society, European Union, Andreas Stihl Foundation, Ministry of Science and Research Nordrheinwestfalen, and a donation of E. Mayr, Cambridge, Massachusetts. We would like to thank M. M. J. van Balgooy and his colleagues, Rijksherbarium, Leiden, for help in species identifications. Special appreciation is given to S. Diestel, G. Langenberger, E. Panganiban, and F. Seidenschwarz for their contributions.

## References

Ashton PS (1993) Philippine phytogeography. Asia Life Science 2: 1-8

- Bongers F, Popma J, del Castillo JM and Carabias J (1988) Structure and floristic composition of the lowland rainforest of Los Tuxlas, Mexico. Vegetatio 74: 55–80
- Brown WH (1919) Vegetation of the Philippine Mountains: the Relation between the Environment and Physical Types at Different Altitudes. Dept. of Agriculture and Natural Resources Publication No 13. Bureau of Science Publications, Manila
- Curio E, Hamann A, Heubüschl P and Lastimoza L (1996) Hornbill research and conservation in the Philippines. EEP Hornbill TAG Newsletter 2: 26–27
- Davis SD (1995) Identifying sites of global importance for conservation: The IUCN/WWF centers of plant diversity project. In: Primack RB and Lovejoy TE (eds) Ecology, Conservation and Management of Southeast Asian Rainforests, pp 176–203. Yale University Press, New Haven, CT
- Dinerstein E, Wikramanayake ED and Forney M (1995) Conserving the reservoirs and remnants of tropical moist forest in the Indo-Pacific region. In: Primack RB and Lovejoy TE (eds) Ecology, Conservation and Management of Southeast Asian Rainforests, pp 140–175. Yale University Press, New Haven, CT
- Hamann A and Curio E (1999) Interactions among frugivores and fleshy fruit trees in a Philippine submontane rainforest. Conservation Biology (in press)
- Heaney L (1993) Biodiversity patterns and the conservation of mammals in the Philippines. Asia Life Science 2: 261–274
- Hill MO (1973) Diversity and Evenness: a unifying notation and its consequences. Ecology 54: 427-432
- Howe HF (1986) Seed dispersal by fruit-eating birds and mammals. In: David R (ed) Seed Dispersal, pp 123–189. Academic Press, London
- Kartawinata K (1989) A review of natural vegetation studies in Malesia with special reference to Indonesia. In: Baas P (ed) The Plant Diversity of Malesiana, pp 121–132. Kluwer Academic Publishers, Dordrecht, The Netherlands
- Kartawinata K, Abdulhadi R and Partomohardjo T (1981) Composition and structure of a lowland dipterocarp forest at Wanariset, East Kalimantan. Malayan Forester 44: 397–496
- Madulid DA (1996) Permanent forest and non-forest inventory plot protocol. Philippine Flora Newsletter 9: 2

- Merlin MD and Juvik JO (1994) Montane cloud forests in the tropical Pacific: some aspects of their floristics, biogeography, ecology, and conservation. In: Hamilton LS, Juvik JO and Scatena FN (eds) Tropical Montane Cloud Forests, pp 234–253. Ecological Studies, Vol 110. Springer-Verlag, New York
- Newbery DMcC, Campbell EJF, Lee YF, Ridsdale CE and Still MJ (1992) Primary lowland dipterocarp forest at Danum Valley, Sabah, Malaysia: structure, relative abundance and family composition. In: Marshall AG and Swaine MD (eds) Tropical Rain Forest: Disturbance and Recovery, pp 341–356. Alden Press, Oxford
- Oliver WLR (1993) Threatened endemic artiodactyls of the Philippines: status and future priorities. International Zoo Yearbook 32: 132–144
- Penafiel SR (1980) The mossy forests of the Central Cordillera Ranges in the Philippines. Canopy International 6: 6–7
- Penafiel SR (1994) The biological and hydrological values of the mossy forests in the Central Cordillera Mountains, Philippines. In: Hamilton LS, Juvik JO and Scatena FN (eds) Tropical Montane Cloud Forests, pp 266–273. Ecological Studies, Vol. 110. Springer-Verlag, New York
- Pipoly JJ and Madulid DA (1998) Composition, structure and diversity of a Philippine submontane moist forest in Mt. Kinasalapi, Kitanglad range, Mindanao, In: Dallmeier F and Comiskey JA (eds) Forest Biodiversity Research, Monitoring and Modeling, pp 591–600. Parthenon Publishing Group, Paris
- Proctor J, Anderson JM, Chai P and Vallack HW (1983) Ecological studies in four contrasting lowland rain forests in Gunung Mulu National Park, Sarawak. I. Forest environment, structure and floristics. Journal of Ecology 71: 237–260
- Richards PW (1982) The three dimensional structure of tropical rain forests. In: Sutton SL, Whitmore TC and Chadwick AC (eds) Tropical Rainforest: Ecology and Management, pp 3–10. Blackwell Scientific Publications, Oxford
- Soepadmo E (1995) Plant diversity of the Malaysian tropical rainforest and its phytogeographical and economic significance. In: Primack RB and Lovejoy TE (eds) Ecology, Conservation and Management of Southeast Asian Rainforests, pp 19–40. Yale University Press, New Haven, CT
- Van der Pijl L (1982) Principles of Dispersal in Higher Plants. Springer-Verlag, Berlin
- Whitmore TC (1984) Tropical Rainforests of the Far East. Clarendon Press, Oxford
- Whitmore TC (1995) Comparing Southeast Asian and other tropical rainforests. In: Primack RB and Lovejoy E (eds) Ecology, Conservation and Management of Southeast Asian Rainforests, pp 5–15. Yale University Press, New Haven, CT